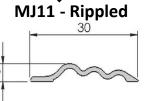

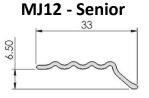


COVERSTRIPS



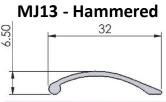


Recommended for use domestically on floors with height variations of up to 3mm.






Recommended for use domestically on floors with height variations of up to 6mm.





Recommended for use domestically on floors with height variations of up to 3mm.





Recommended for use commercially on floors with height variations of up to 6mm.

Product specifications

Product specific	cations					
Product code:		MJ11	MJ12	MJ13	MJ14	
Overall length:		3.3m	3.3m	3.3m	3.66m	
Horizontal width:		30mm	33mm	32mm	38mm	
Anodised finishes:	Black (BL)			✓		
	Bronze (BR)	✓	~	~		
	Champagne (CH)	✓	✓	✓		
	Pewter (PE)	✓	✓	✓		
	Silver (SI)	✓	✓	✓		
	Mill (M) - Not anodised	~	~	~	~	
Countersunk hole centres:		210mm	210mm	210mm	220mm	
Lengths per carton		10	10	10	10	
	Notation: Matchi	Notation: Matching nails sold separately			Ø5±0.	

Installation instructions

Cut the coverstrip to your required length. For wooden sub-floors coverstrips are recommended to be secured with rippletrim nails (nails sold separately). On concrete sub-floors, it is recommended to use concrete nails (nails sold separately). Hammer nail down until the trim is held firmly without defacing the surface.

Safety statement: When cutting or drilling aluminium we recommend the use of safety glasses and gloves.



Countersunk hole