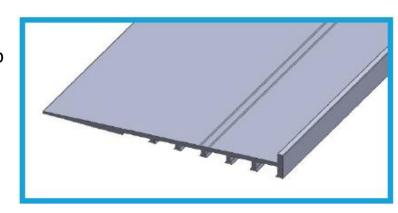


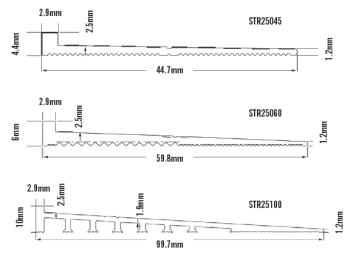
## **SEAMLESS TRANSITION RAMPS - 2.5MM**

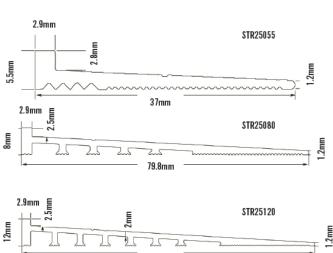
- Aluminium ramps for transitioning commercial vinyl to timber, tile or carpet
- Quick and easy to install
- Consistent finish
- Available in 3.3m lengths
- Silver anodised finish



## **Product specifications**

COLOUR	CODE	HEIGHT X WIDTH	LENGTH	L/M - CTN
Silver	STR25045	4.4mm x 45mm	3.3m	33
Silver	STR25055	5.5mm x 37mm	3.3m	33
Silver	STR25060	6mm x 60mm	3.3m	33
Silver	STR25080	8mm x 80mm	3.3m	33
Silver	STR25100	10mm x 100mm	3.3m	33
Silver	STR25120	12mm x 120mm	3.3m	33





## **Installation Instructions**

- 1. Cut the seamless transition ramp to your required length.
- 2. Secure the seamless transition ramp to the substrate using MJS GF400 adhesive applied to clean substrate with paint brush as per the manufacturers instructions.
- 3. Install sheet vinyl onto top of trim using MJS 102 Super Contact adhesive applied with paint brush as per the manufacturers instructions.

**Safety statement:** When cutting or drilling aluminium we recommend the use of safety glasses and gloves.

